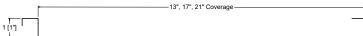


Mechanical Seam Panel Technical Data Resource

STRIATIONS



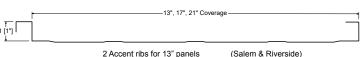
FLAT



CLIP RELIEF



ACCENT RIBS

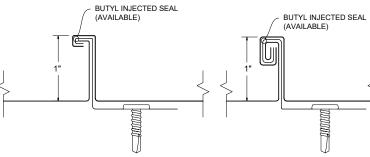


2 Accent ribs for 13" panels 3 Accent ribs for 17" & 21" panels

2 Accent ribs for all panels

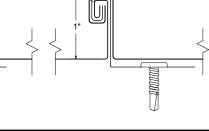
(Sacramento)

90° SEAM DETAIL



KEY FEATURES

- 13", 17" & 21" coverage options (other widths inquire)
- 24 & 22 Tru-Gauge™ and .032" Aluminum
- 16 & 20 oz. Copper (Please inquire)
- Zinc Coil (inquire for thicknesses)
- Floating clip system: allows for expansion/contraction of panels in longer lengths
- 1" vertical rib
- Factory injected Butyl sealant
- Clip Relief is not standard, available upon request
- Concealed fasteners: fasteners cannot leak
- 1:12 minimum pitch recommended (For lower pitches, please inquire)
- Standard panel lengths 3' to 60' notched Standard panel lengths 1' to 60' - not notched (For longer panels, please inquire)
- Onsite roll forming available
- Panel options: Striations, Accent Ribs, and Flat Pan
- Manufactured in Salem, OR and Riverside, CA



180° SEAM DETAIL

TESTING

- ES ICC #5046 with CBC-CRC Supplement (Coming 2024)
- Code compliance UL Evaluation Report UL ER #25913-01
- UL Construction No. 575 & 602
- UL 580 Class 90 Wind Uplift
- UL 790 Class A (ASTM E108) Fire rated
- UL 2218 Class 4 Impact (hail) rated
- ASTM E1592 Structural uniform static air pressure (Coming 2024)
- ASTM A653/A924 G90 Galvanized
- ASTM A792 Zincalume/Galvalume AZ-50/55
- ASTM B209 Aluminum Substrate

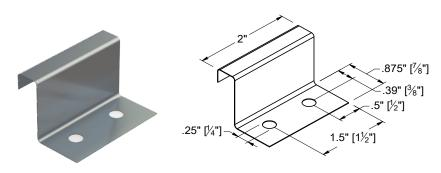


WEIGHT CHART

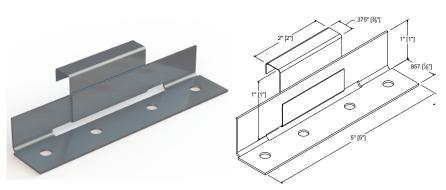
MS-100	WIDTH	24 GA STEEL	22 GA STEEL	.032 ALUM
THICKNESS		0.0236"	0.0285"	0.032"
WEIGHT/LINFT	13"	1.284 LBS	1.550 LBS	0.608 LBS
WEIGHT/LSQFT	13"	1.185 LBS	1.431 LBS	0.561 LBS
WEIGHT/LINFT	17"	1.605 LBS	1.938 LBS	0.760 LBS
WEIGHT/LSQFT	17"	1.133 LBS	1.368 LBS	0.537 LBS
WEIGHT/LINFT	21"	1.926 LBS	2.325 LBS	0.912 LBS
WEIGHT/LSQFT	21"	1.100 LBS	1.329 LBS	0.521 LBS

ASTM E 1680/E283	ASTM E 1646/E331	
Air Penetration	Water Penetration	
25 PSF<0.01 CFM/ft ² -PASS	50 PSF - Pass	

Panel Clips



STANDARD CLIP: For UL rated non-engineered and solid deck applications



FLOATING CLIP: For UL rated non-engineered and solid deck applications. Will accommodate 1/2" of movement in both directions.

Clip Spacing

Panel clip spacing is based on structural design loads, engineered spanning capability of the panels and substrate.

Clips are fabricated from Grade 50 G90 base steel. The upper portion of the clip is 22ga thick, with a base of 16ga.

Floating clips will accommodate 1/2" and 1-1/4" of movement in both directions. This will allow the panel to easily expand and contract with thermal changes. Contact TMP rep. for applications requiring allowances for more movement.

Fasteners

All fasteners into steel and plywood must extend at least 3 full threads beyond the material. When attaching to dimensional lumber, 1" embedment is required.

90° Seam

OSB: #10 Burr Buster
Plywood and Dimensional Lumber:
#10 Screw 16ga (or less)
Steel deck:

#10 or #12 Screw with DP-1

180° Seam

OSB: #10 Burr Buster
Plywood and Dimensional Lumber:
#10 or #12 Screw
16ga (or less) Steel deck:
#14 Screw with DP-1